



Communication Tools for Students and teachers Digital Courses







Communication Tools

Communication Tools for Teachers

Learn about using announcements, the student Messages feature, and online course discussions, to communicate with students.

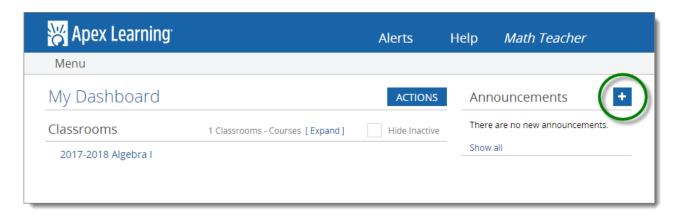
https://support.apexlearning.com/video/437

Guided Tour Video Note: Log in Apex learning before using the URL for watching the video

Classroom Announcements

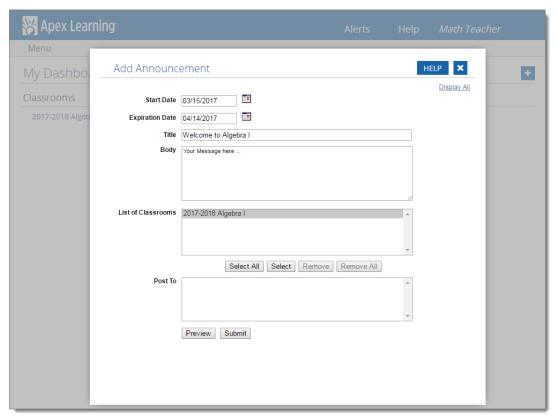
Add an Announcement

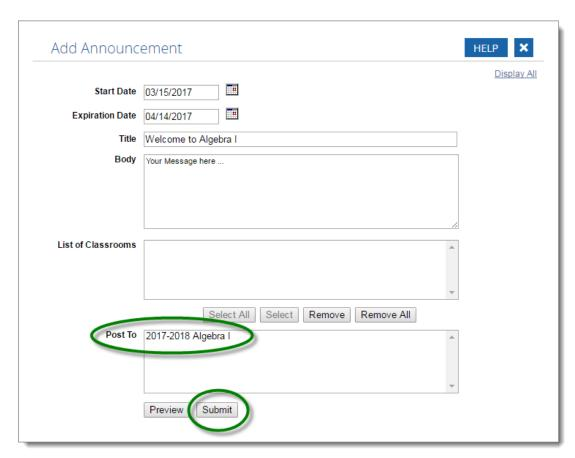
Announcements are a great way for teachers to post quickly information to one, several, or all of their classrooms. Site coordinators can also post announcements by enrolling themselves in classrooms as secondary teachers.





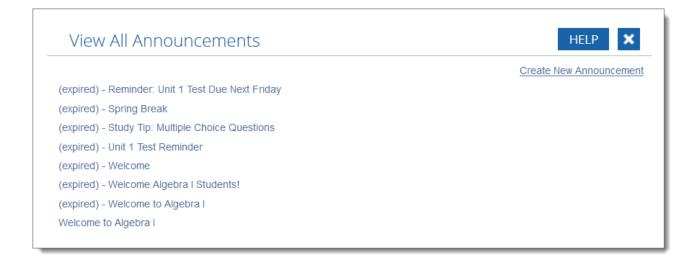


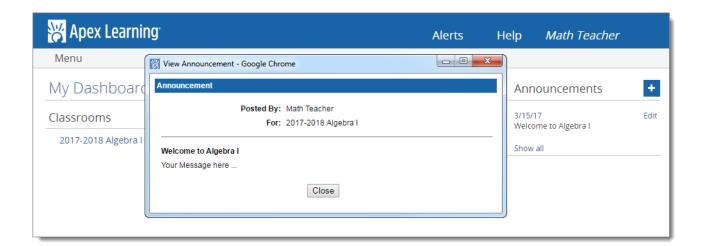




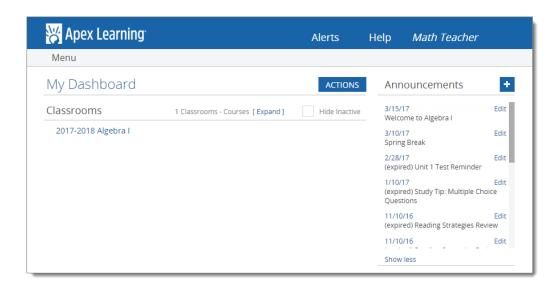








Edit an Announcement







Communication Tools for Students

Learn how to send messages to your teacher, submit coursework, and participate in online discussion activities.

https://support.apexlearning.com/video/436

Guided Tour Video Note: Log in Apex learning before using the URL for watching the video

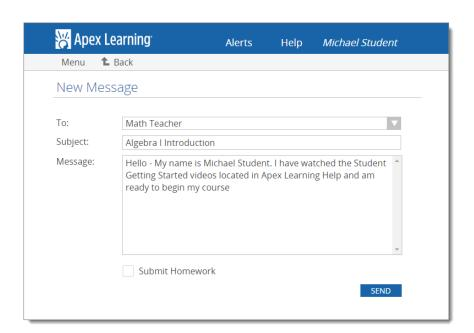
Messages Page for Students

Students have a Messages page for communicating with teachers and submitting paper-based activities. Each program is different – if you're unsure, check with your teacher about when to use Messages.

Send Messages

How to use the Messages page to contact your teachers.

- 1. On the My Dashboard screen, click the New Message button (+ sign). The New Message dialog opens.
- 2. Use the dropdown list to select a teacher to contact.
- 3. Enter a subject and your message.
- 4. Click the Send button. The dialog closes and a copy of your message is displayed on the Messages screen.







Student Getting Started: Courses Communication Tools for Students – Transcript

(Download Now)

Helping Students Succeed Policy

(Download Now)